MEGNA POOLS
821 BROCK RD. UNIT 1
PICKERING, ONT
L1W 3L6
TEL:(905)837-1115
FAX:(905)837-7588

SOLD TO:

WALL PATTERN: _____
FLOOR PATTERN: _____
MIL: _____

TAG NAME: _____
DATE: _____
P.O: _____

MUST PROVIDE PERIMETER TOTAL: _____

SAFTEY LEDGE
IF LEDGE VARIES PLEASE INDICATE
[ ] NO [ ] YES
RIGHT LEDGE ____ IN. LEFT LEDGE ____ IN.
END LEDGE ____ IN.

CHECK OFF BEAD TYPE
[ ] STANDARD
[ ] OTHER _____
[ ] NO BEAD _____ IN. OVERLAP

# RIGHT HAND

STANDING FROM SHALLOW END

## LAZY-L(SQR.)

MUST PROVIDE DIANGONALS IF POOL IS OUT OF SQUARE
RADIUS OR CUT CRNS. LESS THAN 10" MEASURE TO IMANGINARY CORNERS

SLOPES
- [ ] STANDARD
- [ ] CONVEX
- [ ] CONCAVE

### END VIEW

STANDING FROM DEEP END

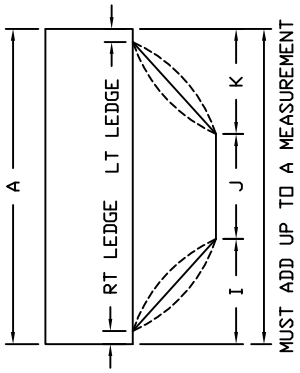


### TOP VIEW

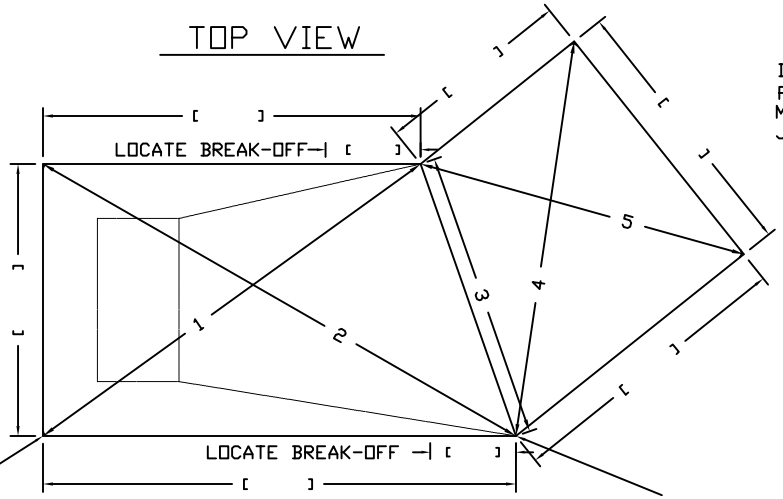


USE RADIUS OR CUT-OFF MEASURING SHEET IF CORNERS GREATER THAN 10"

NOTE: IF BREAK-OFF IS DIFFERENT FROM THE DIAGRAM REDRAW AND PROVIDE MEASUREMENT FROM THE PANEL JOINT.

ATTENTION

INIDICATE WHERE THE STEP IS LOCATED. PROVIDE THE SIZE OF STEP AND A MEASUREMENT FROM THE CLOSEST PANEL JOINT, AS SHOWN IN THE EXAMPLE.

| SIZE OF STEP |
|---|
| |

| DISTANCE |
|---|
| |

JUST AN EXAMPLE: IF STEP IS RADIUS PLEASE INDICATE

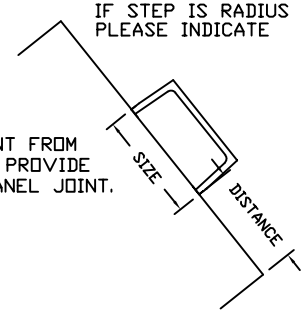


CORNER TYPE

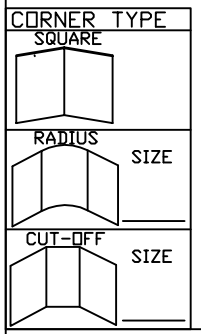


### SIDE VIEW

IF DEEP END WALL IS DIFFERENT THAN SHALLOW END WALL

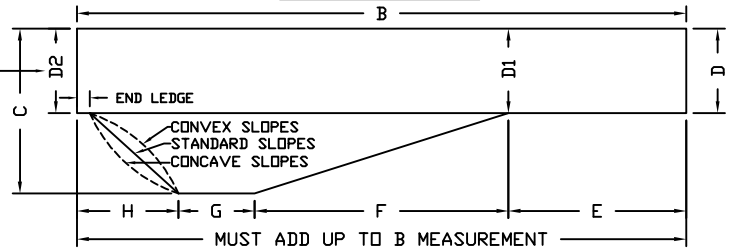


| MEASUREMENTS | |
|---|---|
| A | |
| B | |
| C | |
| D | |
| D2 | |
| E | |
| F | |
| G | |
| H | |
| I | |
| J | |
| K | |
| 1 | |
| 2 | |
| 3 | |
| 4 | |
| 5 | |

### COVE PROFILE

D1= ____
S1= ____
S2= ____
S3= ____

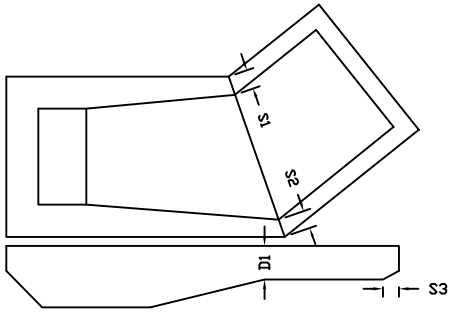


### DEEPER BREAK PROFILE

D1= ____
S1= ____
S2= ____

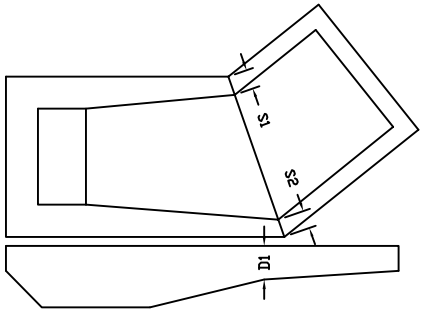


DESIGNER: NOEL MANLAPAZ